

Co-endeavour

Building the Māori health equity report for Aotearoa New Zealand

Patricia Keelan – Ngāti Porou, Ngāti Kahungunu, Rongomaiwahine Te Tumu Whakarae, Health NZ Ying Li Te Tāhū Hauora Health Quality & Safety Commission

Before hum
500+ gener ago.
200+ gener ago 125+ gener ago
60 generati
9 generatio
Recent gen – Restoring

Rangi and Papa man time Many atua (deity) children. rations Humans emerge. Ancestors settle in Asia and Western Oceania. rations Ancestors sailing the vast Pacific oceans. rations Ancestors settle the Eastern Pacific. Tahiti, Cook Islands, Hawaii. Māori settle Aotearoa. tions ago British arrive and are ons ago welcomed. Agreement – **Treaty. Sovereignty** claimed – doctrine of worldwide discovery. Treaty settlements, 1 nerations percent of land value – full and final settlement.

Atua children: non-human relatives emerge. Tāne mahuta creates Hineahuone.

Maui the demi-god fishes up the south island of Aotearoa.

150 generations ago: settle Western Pacific.

62 generations ago: Kupe followed Te Wheke (the Giant Octopus) to Aotearoa.

Over 70 iwi and 500 subtribes emerge – 250,000 people Unique language and culture.

Power usurped. 97 percent of land taken Population decimated to 36,000. Now over 1 million worldwide

Aim is tiriti honouring Aotearoa – Re-indigenise. 'I take decolonization as a process that Māori and other Indigenous peoples have fought for, and continue to fight for, in order to regain control over our own destinies, and to restore our cultures, languages, lands, and sovereignty.

It is about challenging and dismantling the structures and systems that perpetuate colonialism, racism, and inequality.'

Moana Jackson



Māori Health Leaders Reference Group - Aotearoa







Tricia Keelan and Riki Nia Nia Indigenous Health Leaders Tumu Whakarae Ying Li and Richard Hamlin, Te Tāhū Hauora Health Quality & Safety Commission



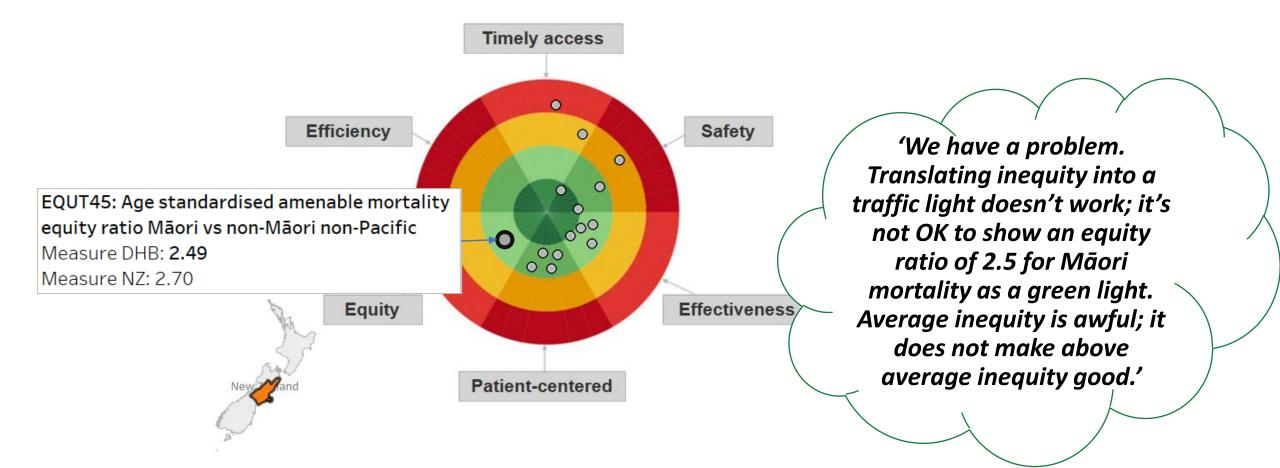
Te Tāhū Hauora

Health Quality & Safety Commission





First iteration of the health system quality dashboard



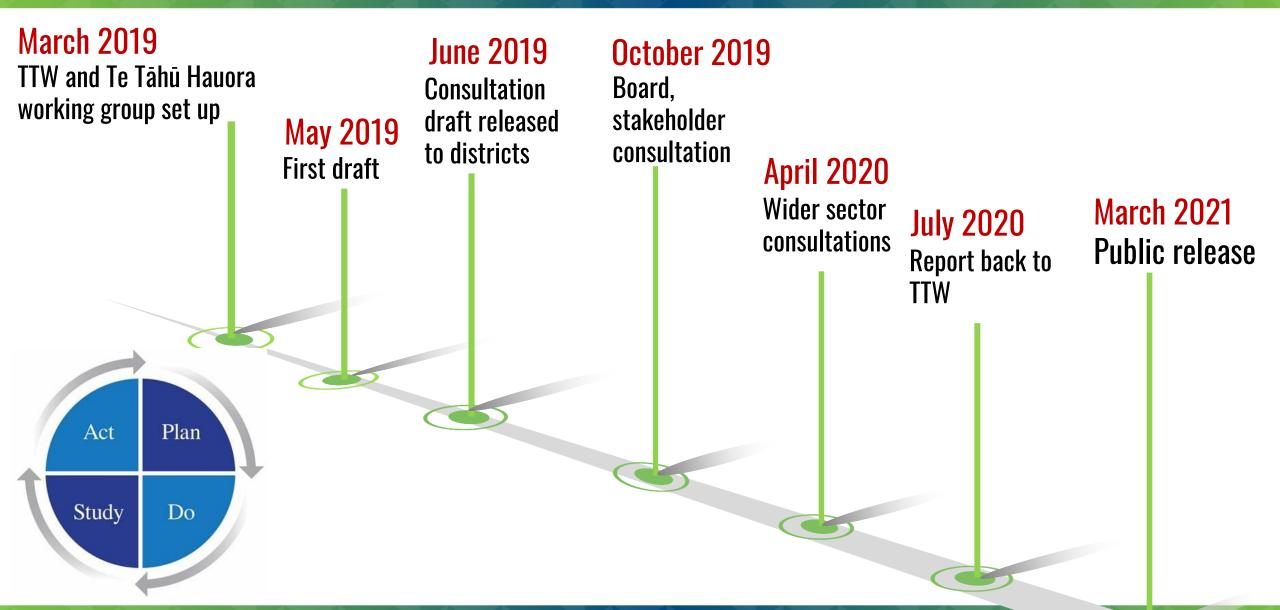
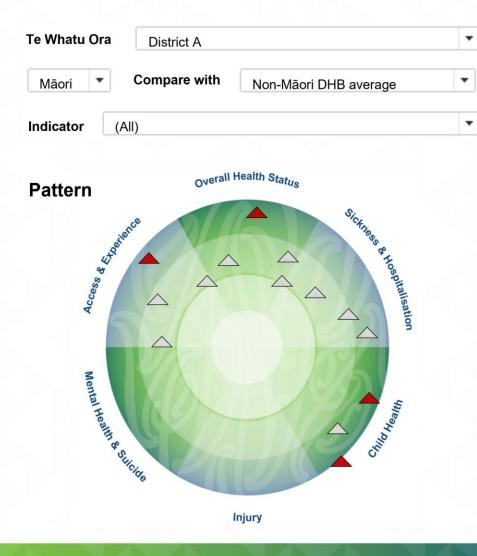


Figure reproduced from W. Edwards Deming, The New Economics for Industry, Government, Education, third edition, figure 13, page 91, reprinted courtesy of The MIT Press and the Deming Institute

This report is co-designed with Te Tumu Whakarae (Pillars of Māori Health Leadership in DHBs). We are grateful to all the members of Te Tumu Whakarae, special thank you to Riki Nia Nia and Tricia Keelan for their support and contribution.



Selected indicator: Immunisation rate per 100 eligible children at age 2 Higher is better

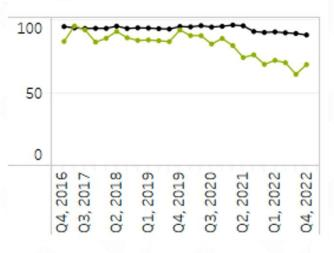
Measure and impact

Māori: 69 per 100 non-Māori: 90 per 100

Māori: 115 vs non-Māori*: 149 34 fewer children During reporting period of quarter 4, 2022

(* If apply the non-Māori rate, the number of children would be for Māori population of the DHB)


Change



Variation District Q **District A** District M District O District E District N District R District S District P District K District F District J District G District D District H District B District C New Zealand District L District | 50 0

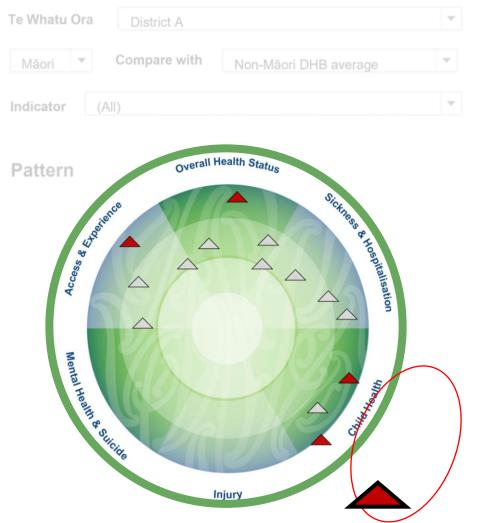
Quality priority

Māori health equity report



Injury

This report is co-designed with Te Tumu Whakarae (Pillars of Mäori Health Leadership in DHBs). We are grateful to all the members of Te Tumu Whakarae, special thank you to Riki Nia Nia and Tricia Keelan for their support and contribution.



Selected indicator: Immunisation rate per 100 eligible children at age 2 Higher

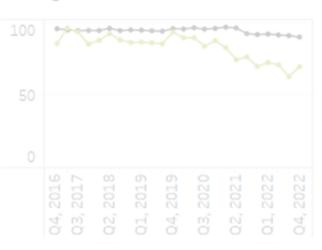
Measure and impact

Māori: 69 per 100 non-Māori: 90 per 100

Māori: 115 vs non-Māori*: 149 34 fewer children During reporting period of quarter 4, 2022

(* If apply the non-Māori rate, the number of children would be for Māori population of the DHB)







Home

This report is co-designed with Te Tumu Whakarae (Pillars of Māori Health Leadership in DHBs). We are grateful to all the members of Te Tumu Whakarae, special thank you to Riki Nia and Tricia Keelan for their support and contribution.

Te Whatu Ora		District A		
Māori	Ψ	Compare with	Non-Māori DHB average	v
Indicator		(All)		



Selected indicator: Immunisation rate per 100 eligible children at age 2



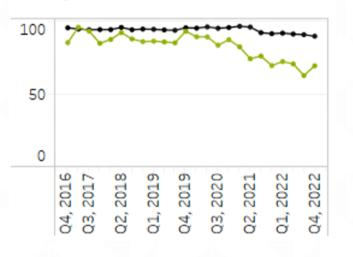
Measure and impact

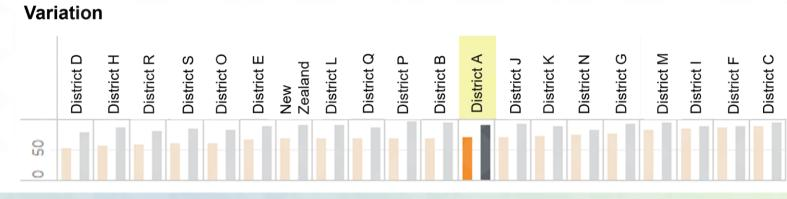
Māori: 69 per 100 non-Māori: 90 per 100

Māori: 115 vs non-Māori*: 149 34 fewer children During reporting period of quarter 4, 2022

(* If apply the non-Māori rate, the number of children would be for Māori population of the DHB)

Change

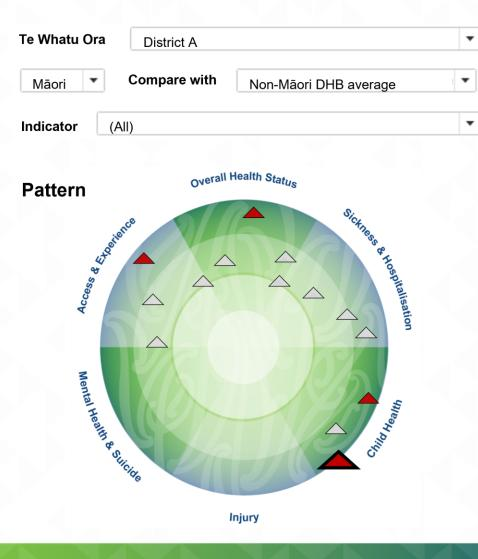




Quality priority

<u>Home</u>

This report is co-designed with Te Tumu Whakarae (Pillars of Māori Health Leadership in DHBs). We are grateful to all the members of Te Tumu Whakarae, special thank you to Riki Nia and Tricia Keelan for their support and contribution.



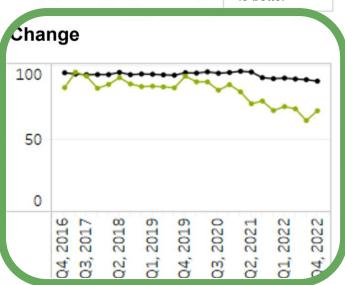
Selected indicator: Immunisation rate per 100 eligible children at age 2 Higher is better

Measure and impact

Māori: 69 per 100 non-Māori: 90 per 100

Māori: 115 vs non-Māori*: 149 34 fewer children During reporting period of quarter 4, 2022

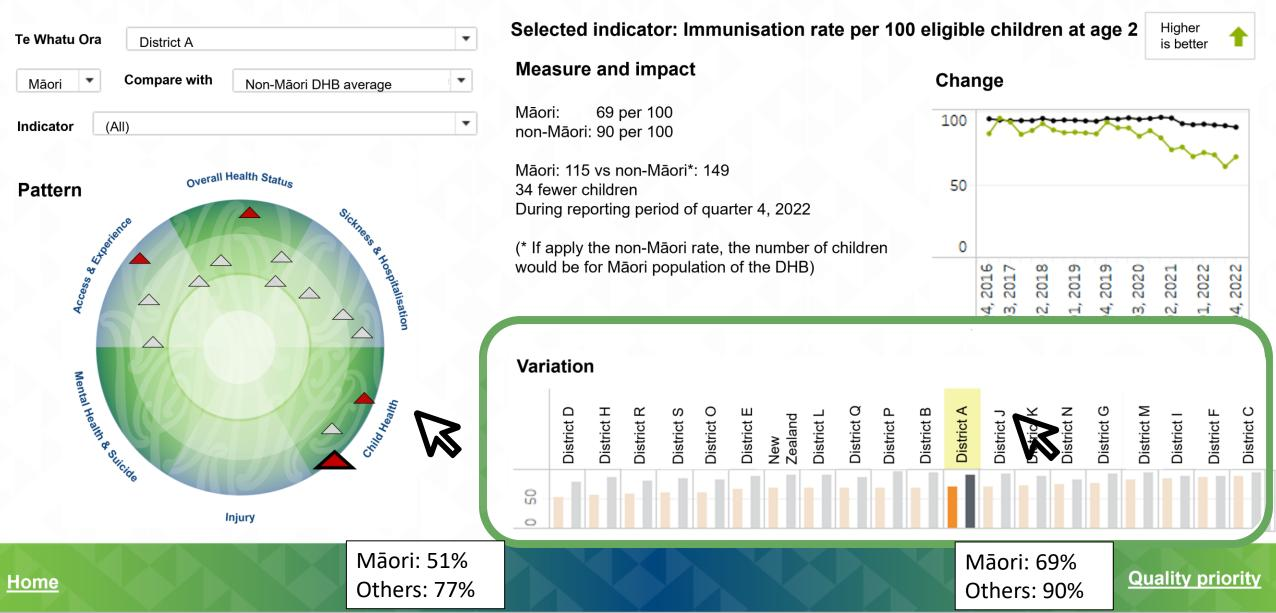
(* If apply the non-Māori rate, the number of children would be for Māori population of the DHB)



Variation District H District Q District B District A District K District N District G District M District C District D District E District P District F District L District R S District O District J District I Zealand District : New 20 0

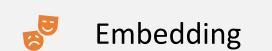
Home

This report is co-designed with Te Tumu Whakarae (Pillars of Māori Health Leadership in DHBs). We are grateful to all the members of Te Tumu Whakarae, special thank you to Riki Nia and Tricia Keelan for their support and contribution.





Te Tāhū Hauora Health Quality & Safety Commission



Te Tiriti o Waitangi, supporting mana motuhake

health equity




Improving

whānau

experience for

consumers and



Strengthening

Achieving

systems for highquality services



Kua tawhiti kē tō haerenga mai, kia kore e haere tonu.

He nui rawa ō mahi, kia kore e mahi tonu.

Tā James Hēnare

You have come too far not to go further; you have done too much not to do more.

Thank you